

### **EMBERTON**



New Generation

# Ironing Centre System Tough Board Series



#### New Generation

### Ironing Centre System

Tough Board Series

Our **TOUGH BOARD**<sup>TM</sup> series of engineered ironing centres offer rugged and strong boards, combined with advanced steam and dry irons - all to be stowed neatly on the wardrobe rail.

Each ironing centre is complete with a swivel holster unit, anti-theft cable lock and a choice of iron types.



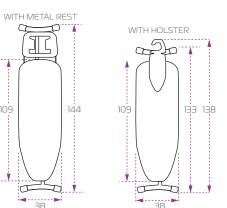




FIXED METAL IRON REST

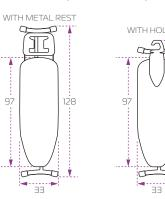
# IRONING BOARD FULL SIZE

(Dimensions in CM)



## IRONING BOARD COMPACT SIZE

(Dimensions in CM)





### **EMBERTON**



#### **IRON OPTIONS**





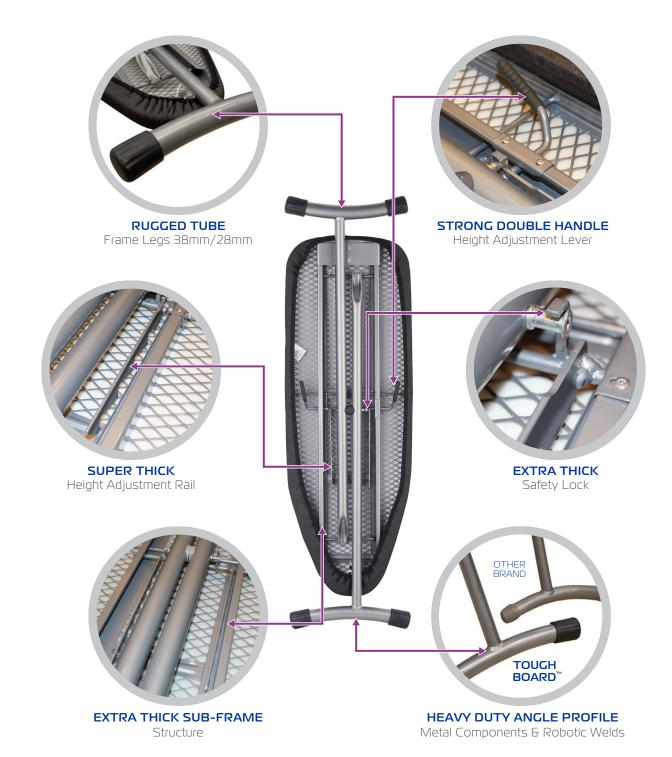


**HERTFORD** Steam Iron 1600W



**CROFT** Steam Iron 2000W

PRODUCT RANGE	ART NUMBER	
IRONING CENTRE FULL SIZE WITH 1200W DRY IRON	BROMHAM	UK PLUG : EH50441 EU PLUG : EH50442
IRONING CENTRE FULL SIZE WITH 1600W STEAM IRON	KINGSMEAD	UK PLUG : EH50429 EU PLUG : EH50428
IRONING CENTRE COMPACT SIZE WITH 1200W DRY IRON	ELSTOW	UK PLUG : EH50443 EU PLUG : EH50444
IRONING CENTRE COMPACT SIZE WITH 1600W STEAM IRON	STAGSDEN	UK PLUG : EH50430 EU PLUG : EH50431
IRONING BOARD COMPACT SIZE WITH FIXED METAL IRON REST	ROTHWELL	EH50383
1600W STEAM IRON	HERTFORD	UK PLUG : EH50502 EU PLUG : EH50501
1200W DRY IRON	YARDLEY	UK PLUG : EH50549 EU PLUG : EH50548






METALLIC HEAT REFLECTIVE Iron Board Cover



SMOOTH BINDING EDGES To Withstand Fraying



2MM FOAM & 5MM FELT Combination Padding



STEAM FLOW METAL MESH Top

